





1, 2, 3, 4, 5,



once I caught a fish alive.



then I let it go again.




## Why did you let it go? Because it bit my finger so.



Which finger did it bite?

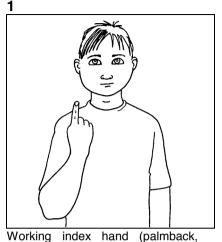


This little finger on the right.




Look for the frog. Colour it red. Show that the boy's little finger is red and sore. Ask a grown up to help you to make a fishing game.

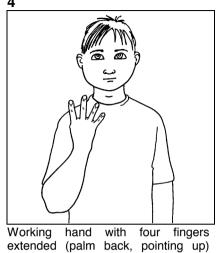
### 1, 2, 3, 4, 5



pointing up) held in front of body.

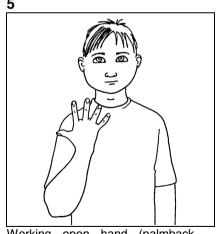
Working "V" hand (palmback, pointing up) held in front of body.



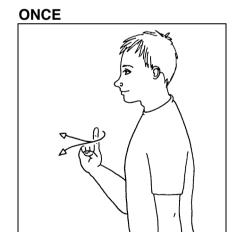


third fingers extended (palm back, pointing up) held in front of body.

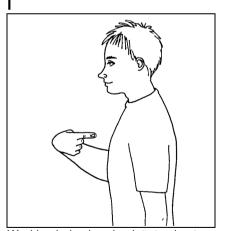
held in front of body.



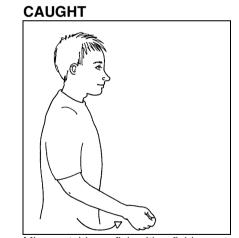
Working open hand (palmback, pointing up) held in front of body.



Working index hand (palm in, pointing up) held in front of the body, twists at wrist to open hand (palm forward, pointing up).

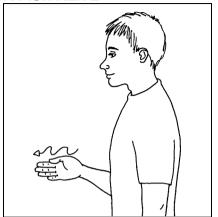


Working index hand points to chest.




Mime catching a fish with a fishing net.

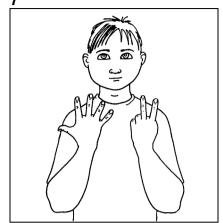
#### **A FISH ALIVE**



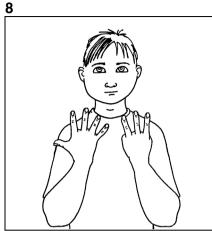
Working flat hand (palm in, pointing forward) wriggles forwards like a fish swimming.



Working open hand and supporting index hand (palms back, pointing up) held in front of body.




Working open hand and supporting "V" hand (palms back, pointing up) held in front of body.




Working open hand and supporting hand with index, middle and third fingers extended (palms back, pointing up) held in front of body.

#### 9




Working open hand and supporting hand with four fingers extended (palms back, pointing up) held in front of body.

#### 10



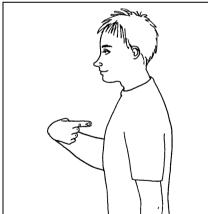
Open hands (palms back,pointing up) held in front of body.

#### **THEN**



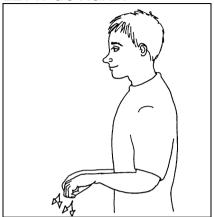
Working thumb hand (palm down, pointing forward) twists at wrist to palm up, pointing forward.

#### I




Working index hand points to chest.

#### **LET IT GO AGAIN**



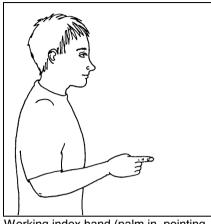
Full "O" hands (palms down, pointing forward) make short movement down and apart while changing to open hands.

#### WHY



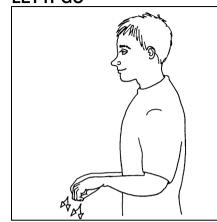
Side of working hand with extended index and thumb taps against supporting side of upper chest twice.

#### **DID YOU**




Working index hand (palm in, pointing forward) indicates person.

#### **LET IT GO**



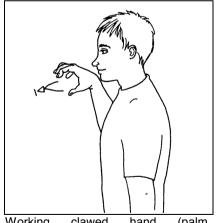
Full "O" hands (palms down, pointing forward) make short movement down and apart while changing to open hands.

#### **BECAUSE**



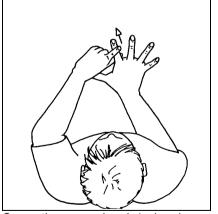
Supporting flat hand (palm back, pointing in) with thumb extended; working flat hand (palm down, pointing forward) taps supporting index and twists to tap supporting thumb.

#### **IT BIT**



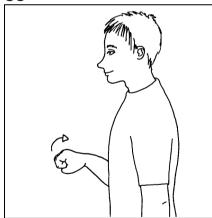
Working clawed hand (palm forward/down, pointing forward/ up) moves forwards from mouth closing sharply to bunched hand.

#### **MY FINGER**




Supporting open hand (palm down, pointing forward); working open pinched hand moves along each finger.

#### SO



Working fist (palm down,pointing forward) bends to point up.

#### **WHICH**



Working "Y" hand (palm down, pointing forward) moves slightly from side to side.

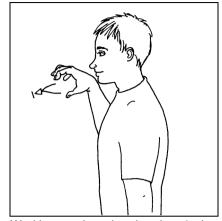
Directional sign.

#### **FINGER**



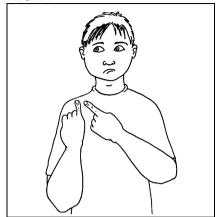
Supporting open hand (palm down, pointing forward); working open pinched hand moves along each finger.

#### **DID IT BITE**



Working clawed hand (palm forward/down, pointing forward/ up) moves forwards from mouth closing sharply to bunched hand.

## THIS LITTLE FINGER ON THE RIGHT



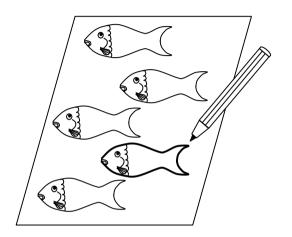
Hold up little finger (palm back, pointing up) point to it with left hand.

Use appropriate facial expression.

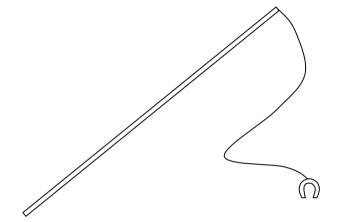
## Make your own fishing game for 1, 2, 3, 4, 5

#### Make your own Fishing Game


You will need: five bamboo garden sticks, each about  $\frac{1}{2}$  meter long; a ball of string; paperclips; five horseshoe magnets (available from large toyshops); paper or thin card.



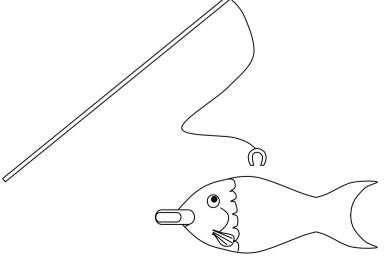
1 Use the fish template, overleaf, to draw around and cut out five fish, you can colour them in if you wish.



2 Attach a piece of string to each of the garden sticks and then tie the magnets to the string.



3 Push a paper clip onto the mouth of each of the five fishes.



4 Lay the fish on the floor and see if you can catch all five.

Registered charity no. 1039788

www.signalong.org.uk

info@signalong.org.uk

# Make your own Fishing Game, Template for Fish Registered charity no. 1039788 info@signalong.org.uk www.signalong.org.uk/

Descriptions which are provided free of charge still remain the copyright of Signalong The Communication Charity and must reference handshape, orientation, placement and movement. Where these signs are distributed out of the parameters of which they were supplied, Signalong must be acknowledged.
This resource may be reproduced and distributed, but must remain in its original format.
Company Limited by Guarantee no 2922636   Reg. Office: Signalong The Communication Charity, 1 Old Winery Business Park, Cawston, Norwich, Norfolk, NR10 4FE   VAT No. 661 9509 15
Company Limited by Guarantee no 2922636   Reg. Office: Signalong The Communication Charity, 1 Old Winery Business Park, Cawston, Norwich, Norfolk, NR10 4FE   VAT No. 661 9509 15